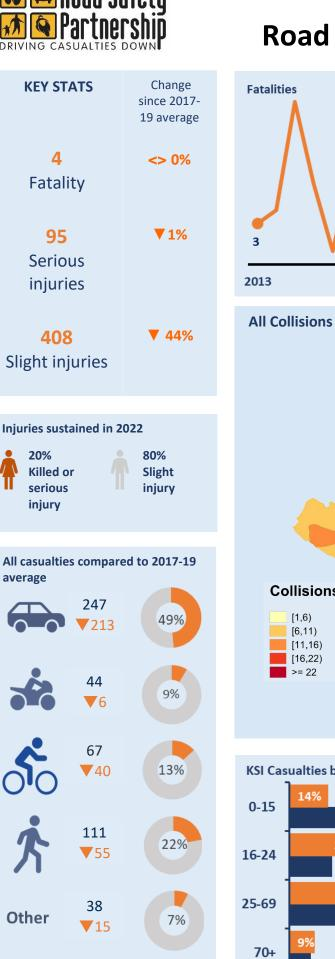
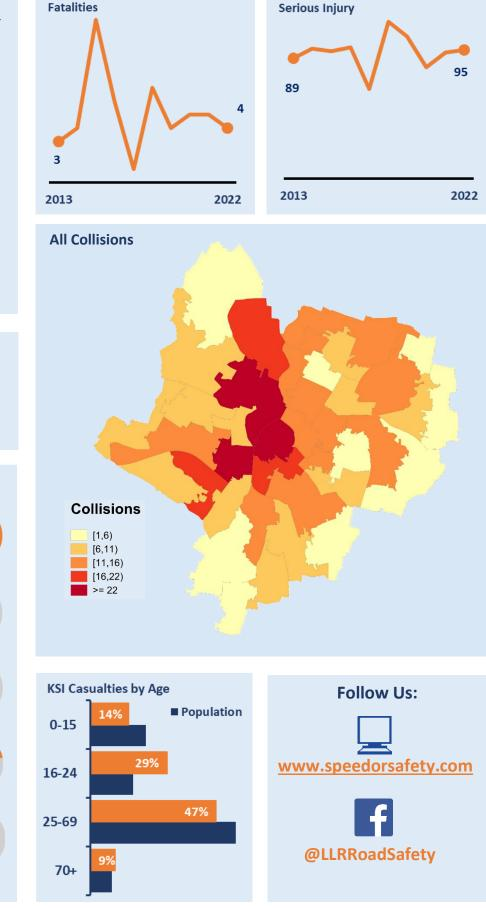
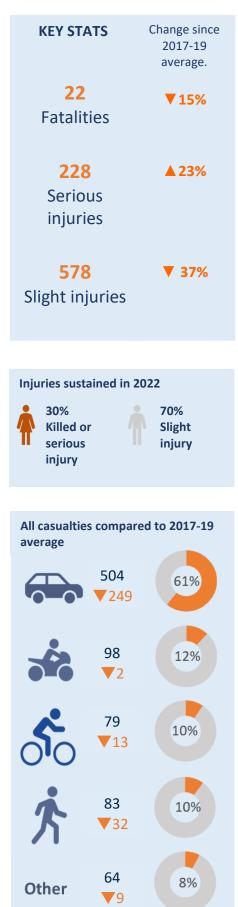
### LEICESTER • LEICESTERSHIRE • RUTLAND 磨 Road Safetu OP. DRIVING CASUALTIES DO



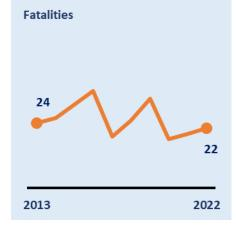


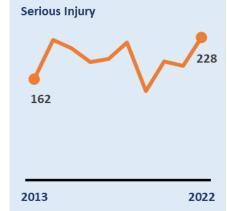


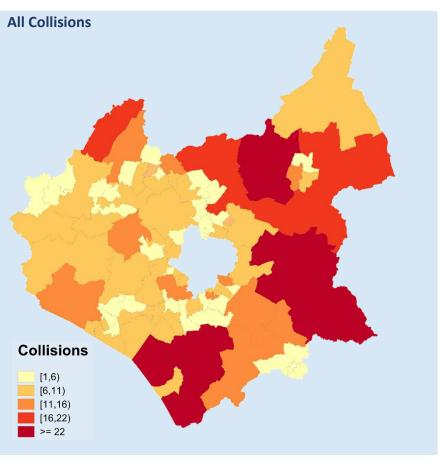
# LEICESTER • LEICESTERSHIRE • RUTLAND



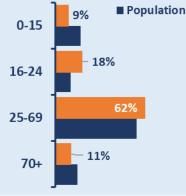
# Leicestershire County Road Safety Report 2022














www.speedorsafety.com



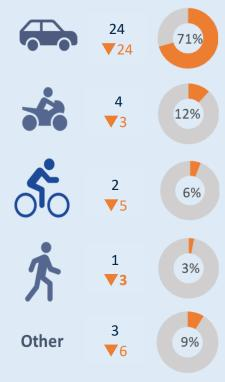
# LEICESTER · LEICESTERSHIRE · RUTLAND

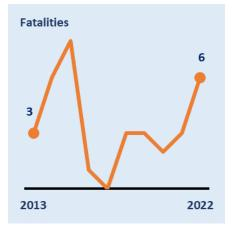


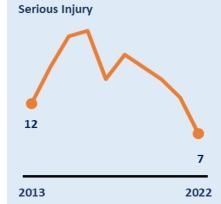


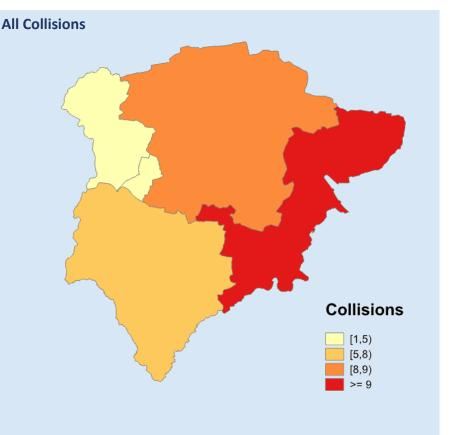
injury

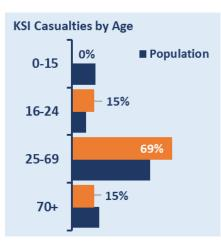














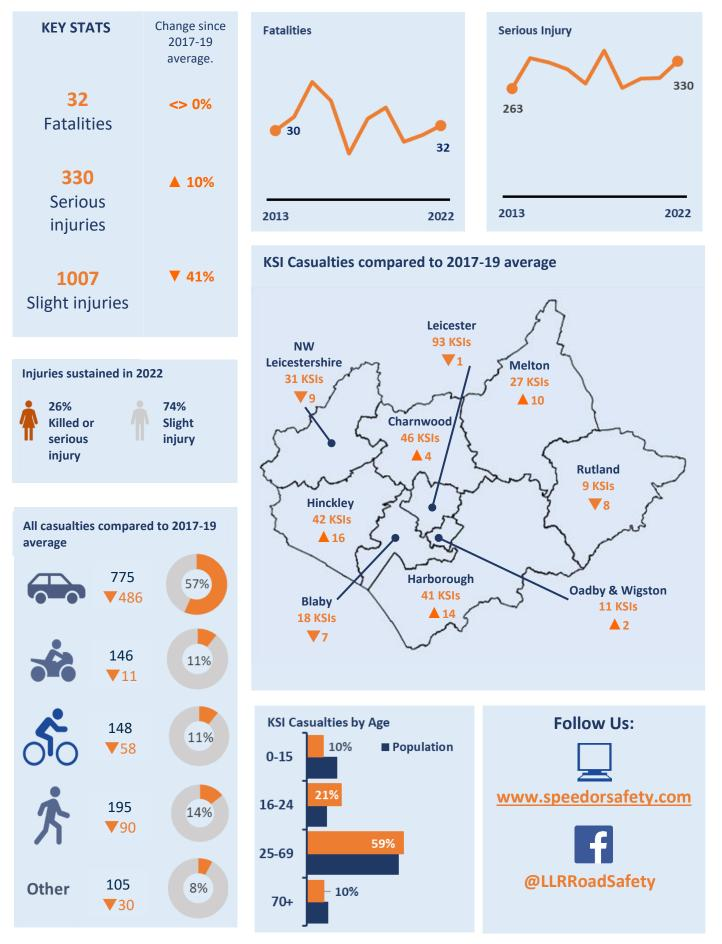
163

**Rutland County** 

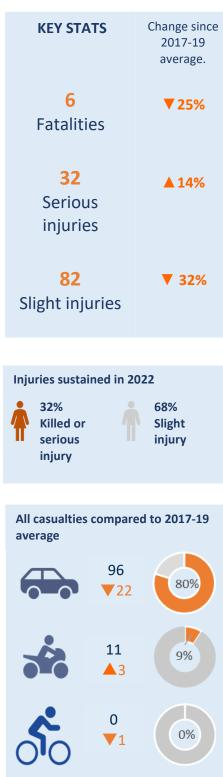
**Road Safety Report 2022** 



## Leicester, Leicestershire & Rutland Road Safety Report 2022







3

**V**2

10

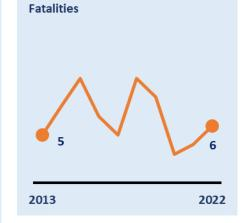
**V**14

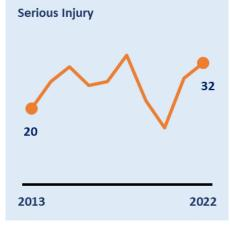
Other

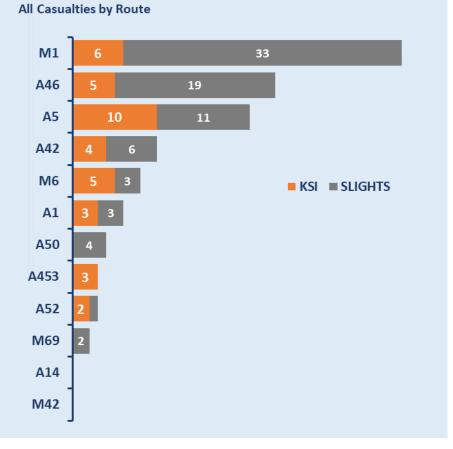
3%

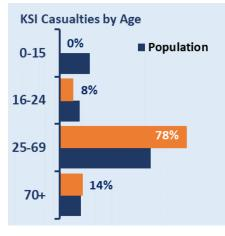
8%

## Strategic Network Road Safety Report 2022







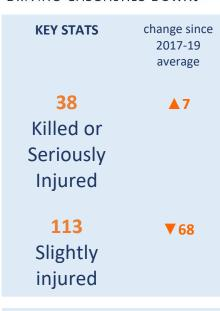




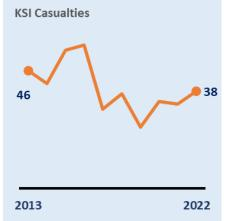
@LLRRoadSafety

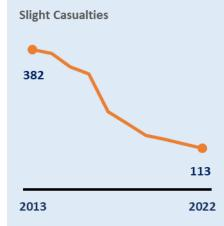
### **Road Safety** 6 C

LEICESTER • LEICESTERSHIRE • RUTLAND

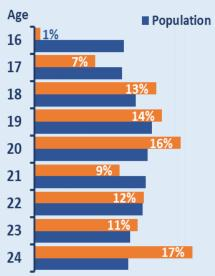


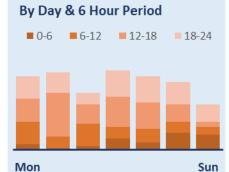
### Young Drivers in Leicester, Leicestershire & Rutland 2022





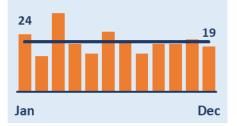
**Crash Location** 

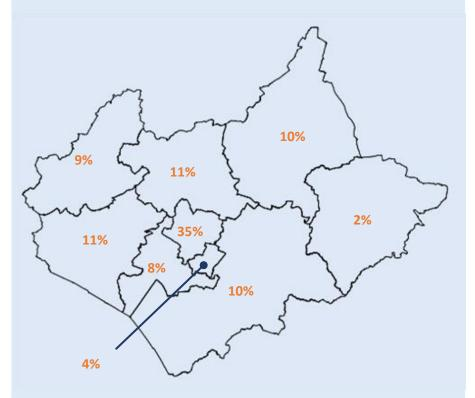




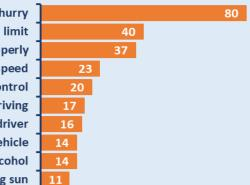
Mon





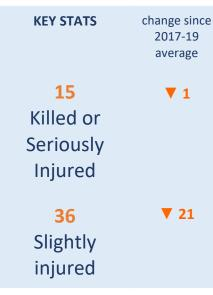


**Contributory Factors** 

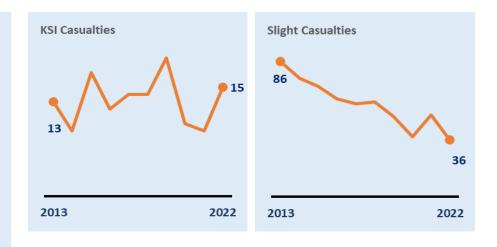


Careless/Reckless/In a hurry **Exceeding speed limit** Failed to look properly Failed to judge path or speed Loss of control Aggressive driving Inexperienced driver Distraction in vehicle Impaired by alcohol Dazzling sun

# LEICESTER • LEICESTERSHIRE • RUTLAND



### Older Driver Casualties in Leicester, Leicestershire & Rutland 2022



 Age

 70-71
 8%

 72-73
 20%

 74-75
 25%

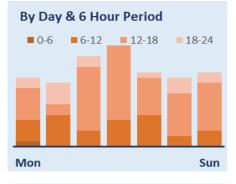
 76-77
 10%

 78-79
 8%

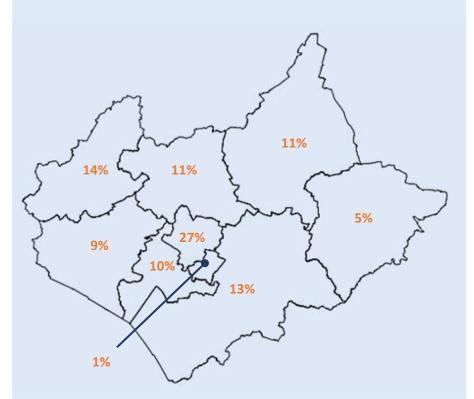
 80-81
 6%
 Population

 82-83
 12%

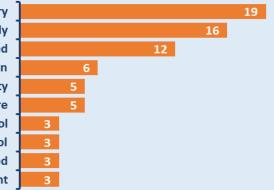
 84-85
 8%







**Contributory Factors** 



Careless/Reckless/In a hurry Failed to look properly Failed to judge path or speed Dazzling sun Illness or disability Poor turn or manoeuvre Loss of control Impaired by alcohol Swerved

Uncorrected, defective eyesight

167

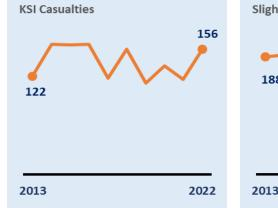
**Crash Location** 

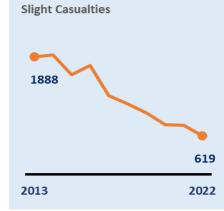
168

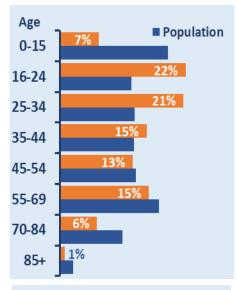


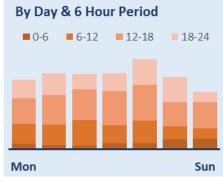


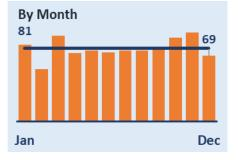
### Car User Casualties in Leicester, Leicestershire & Rutland 2022



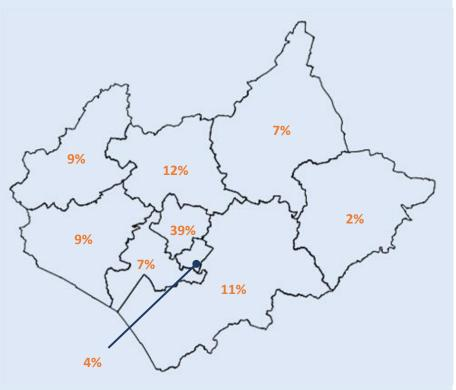




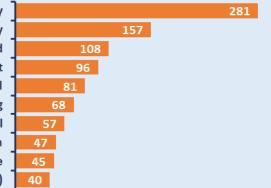








**Contributory Factors** 



Careless/Reckless/In a hurry Failed to look properly Failed to judge path or speed Exceeding speed limit Impaired by alcohol Aggressive driving Loss of control Dazzling sun Distraction in vehicle Slippery road (due to weather)

### 🗟 Road Safety change since **KEY STATS** 2017-19 average

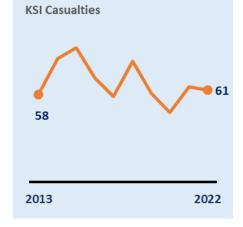
₹4

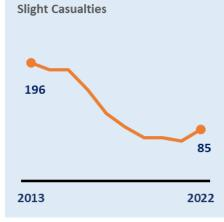
▼6

LEICESTER • LEICESTERSHIRE • RUTLAND

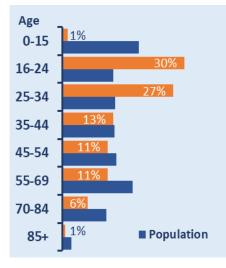
61 Killed or Seriously Injured 85 Slightly

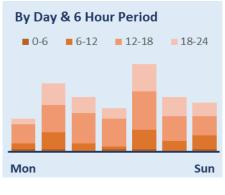
injured

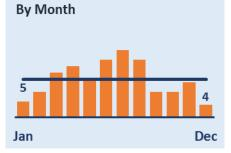




**Crash Location** 





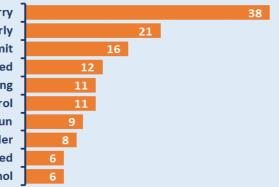


7% 15% 15% 3% 9% 10% 2%

Motorcyclist Casualties in Leicester,

Leicestershire & Rutland 2022

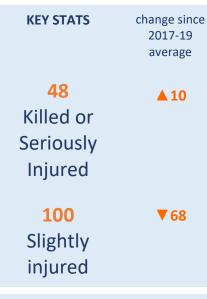
#### **Contributory Factors**

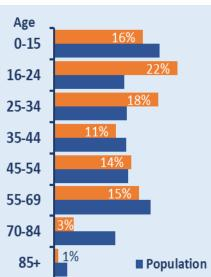


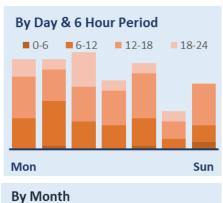
Careless/Reckless/In a hurry Failed to look properly **Exceeding speed limit** Failed to judge path or speed Aggressive driving Loss of control Dazzling sun Inexperienced rider Swerved Impaired by alcohol

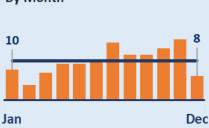
170



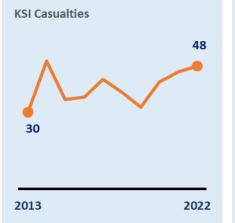






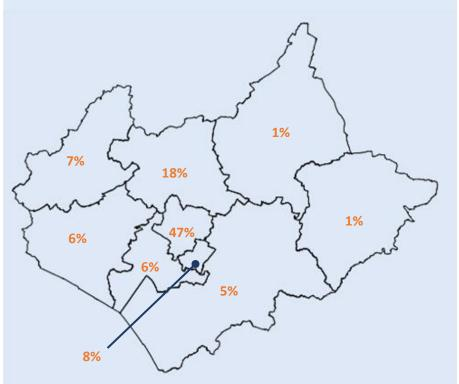


### **Cyclist Casualties in Leicester, Leicestershire & Rutland 2022**









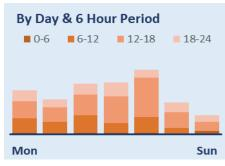




LEICESTER • LEICESTERSHIRE • RUTLAND

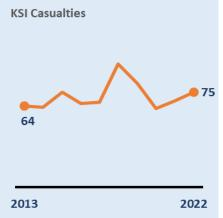
injured

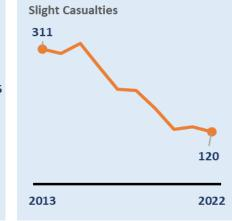




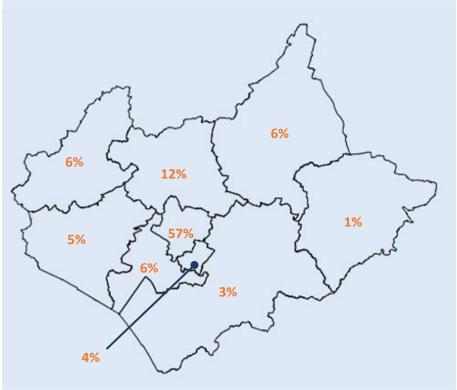


### Pedestrian Casualties in Leicester, Leicestershire & Rutland 2022

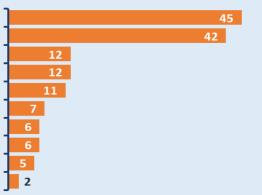




**Crash Location** 



**Contributory Factors** 



Failed to look properly Careless/Reckless/In a hurry Crossed next to parked vehicle Impaired by alcohol Failed to judge path or speed Wearing dark clothing at night Dangerous action in road Wrong use of crossing Disability or illness Impaired by drugs

This page is intentionally left blank